

2024 GENDER PAY GAP



ROWLANDS PHARMACY





Gender Split



Male





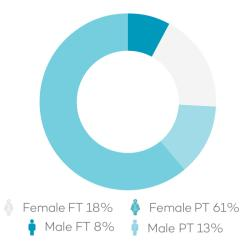
Mean and median pay gap

2024	13.8% mean	0.0% median
2023	14.8% mean	0.0% median

Mean and median Bonus pay gap

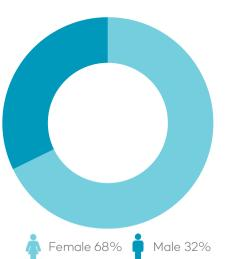
2024	71.3% mean	-0.6% median
2023	62.9% mean	3.3% median

Gender split by part time and full time employees

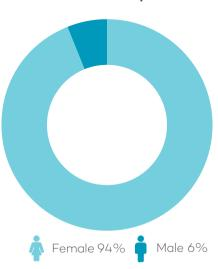


Lower Quartile

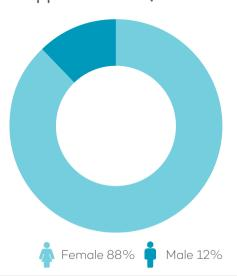
Female 79.2%



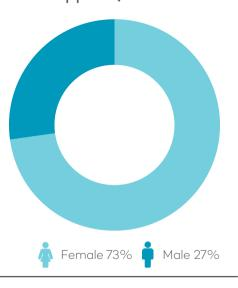
Lower Middle Quartile



Upper Middle Quartile



Upper Quartile



Rowlands Pharmacy Gender Pay Gap 2024